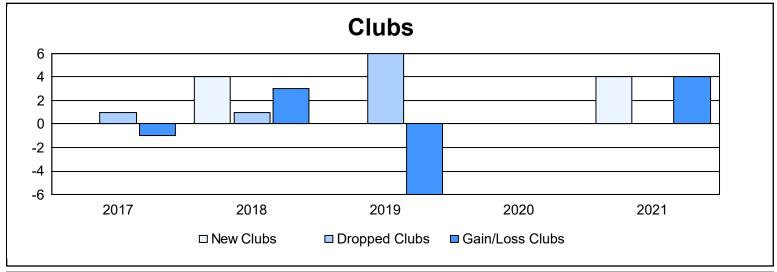
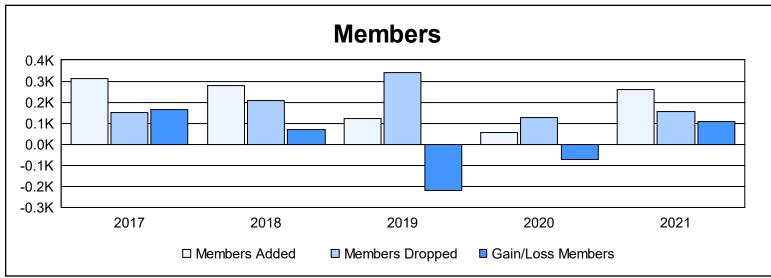
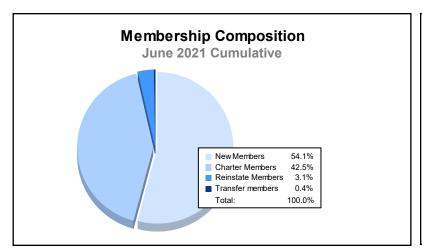
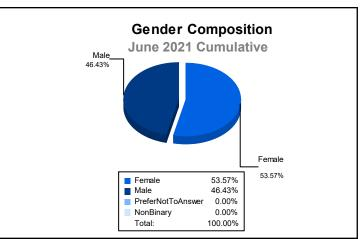
District F 1 As of June 2021 Cumulative

Year	New Clubs	Dropped Clubs	Gain/ Loss Clubs	New Members	Charter Members	Reinstate Members	Transfer Members	Total Member Added	Total Members Dropped	Gain/ Loss Members
2016-2017	0	1	-1	303	1	5	5	314	150	164
2017-2018	4	1	3	137	118	23	3	281	209	72
2018-2019	0	6	-6	76	2	39	5	122	341	-219
2019-2020	0	0	0	44	0	7	3	54	128	-74
2020-2021	4	0	4	140	110	8	1	259	153	106
Average	2	2	0	140	46	16	3	206	196	10









MBR0065 Page 2 of 2 5/10/2022 2:53:33AM